ABSTRACT

Rubella was first described in the 1750s but took until 1941 when Congenital Rubella Syndrome was characterized to become medically significant. Similarly, zika virus was discovered in 1947 but only made headlines in 2016 when its infection during pregnancy was associated with fetal microcephaly. Interestingly, despite zika being primarily a disease of the developing world and rubella historically being a worldwide disease, zika was found to have been studied and controlled at a much faster rate than rubella – particularly in the United States (U.S.). This correlation is further highlighted by the fact that there are currently no therapies or vaccines available for zika. A review of Thomas McKeown's work, the McKeown Thesis, provides insight into the U.S.'s successful zika control. The Thesis posits that broad-based social efforts at the population level are more significant at affecting public health than narrow-based medical interventions at the individual level. The swift control of zika despite the lack of specific therapeutics suggests the McKeown Thesis's applications. This presentation will reflect on the progress and history of medicine within the past century and demonstrate the need for continued vigilance within the medical community.

Rubella



- rigare 1.741 mane with merocephary.
- Togavirus: spherical, enveloped, (+) ssRNA
- Strictly human disease with no known animal reservoir
- Transmission via contact with contagious droplets or transplacental from mother to fetus
- Mild, generally harmless disease in children and adults, but potential for Congenital Rubella Syndrome (CRS) in fetuses resulting in congenital defects
- Congenital defects commonly include cataracts, sensorineural deafness, cardiac abnormalities, and microcephaly
- Risk of maternal-fetal transmission and risk of fetal malformations dependent on week of gestation and gestational age
- Risk of fetal infection is 80-90% in the first 12 weeks, 54% at 13-14 weeks, and 25% by the end of the second trimester; risk increases again toward the end of pregnancy²
- Risk of fetal malformations is 85-100% in the first 8-12 weeks, 50% from 13-16 weeks, 25% during late second trimester, and rare after 20 weeks of gestation³

Passing of the TORCH: A Medical, Historical, and Social Comparison between Rubella and Zika

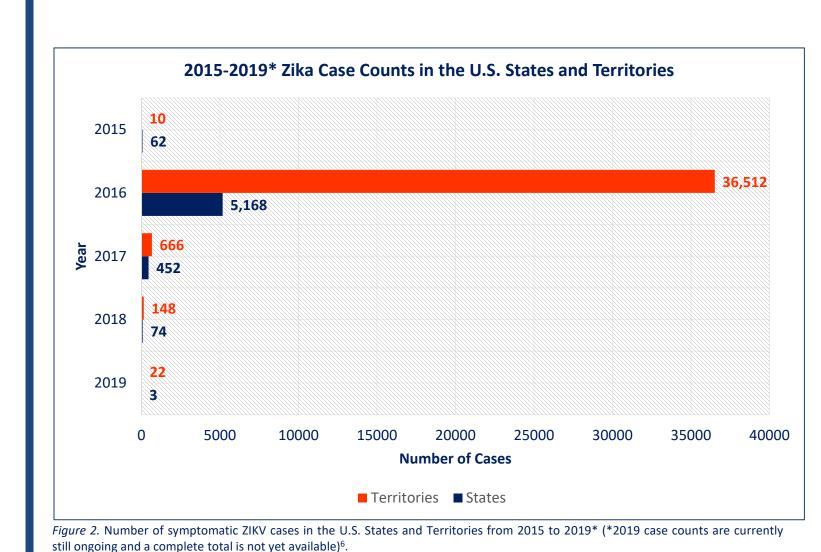
Nhat M. Pham, M.S. Peter S. Marcus, M.D.

Division of Biomedical Sciences

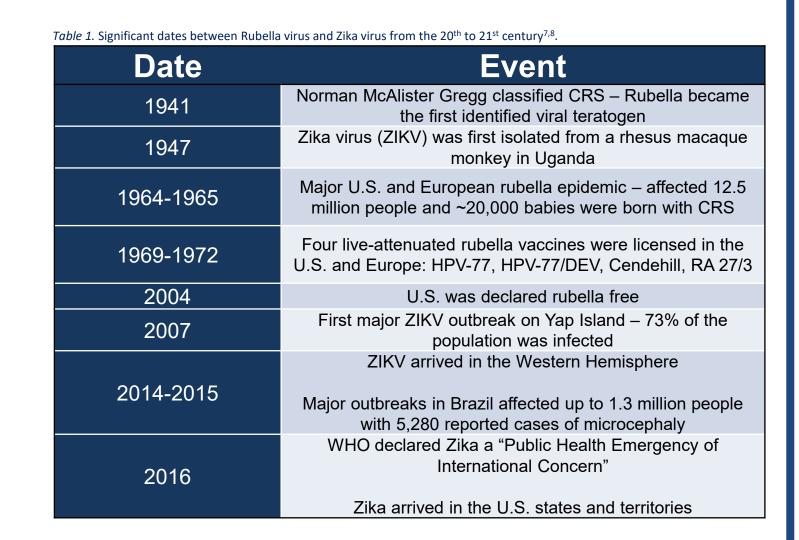
Marian University College of Osteopathic Medicine

Indianapolis, Indiana

Rubella & Zika

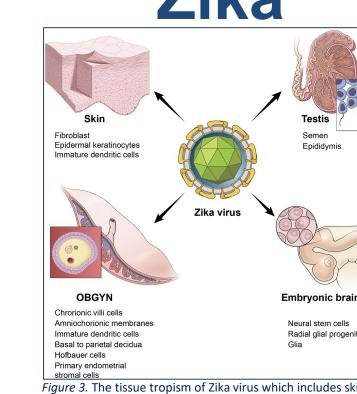


- The West African Ebola epidemic was still an active threat at the time of Zika outbreaks – the public had a hyperawareness of global public health
- Social network platforms were used by the CDC and WHO along with collaborations from global news networks to disseminate preventative information to the public



- It took more than 30 years to eradicate Rubella in the U.S. while it took only 2 years to reduce Zika cases in the U.S. by >99%
- Zika had major outbreaks for almost 10 years before the world took notice – potentially due to sociopolitical reasons

Zika



Gorshkov et al., 2

- Flavivirus: spherical, enveloped, (+) ssRNA
- Arbovirus with many potential reservoirs, hosts, and vectors – notably the *Aedes* mosquitoes
- Transmission most commonly via mosquitoes but also as an STD and through blood products
- Generally a mild, non-specific disease in children and adults; infections tend to be about 80% asymptomatic
- Potential complications include Guillain-Barré syndrome (GBS) and Congenital Zika Syndrome (CZS) in fetuses
- CZS can result in congenital defects such as ocular abnormalities, sensorineural deafness, craniofacial disproportion, and microcephaly
- Risk of fetal malformations, especially microcephaly, are dependent on trimester of infection
- Risk of Zika-associated birth defects are 8-15% in the first trimester, 5% in the second, and 4% in the third⁵

CONCLUSIONS

- McKeown Thesis: Are public health goals better achieved by narrow interventions at the individual level, or by broad measures to redistribute social, political, and economic resources that can then influence health at the population level?
- While vaccines and medications are vital in the management of disease, larger, overarching public health initiatives that effect an entire population should not be overlooked
- Further emphasis needs to be placed on public health initiatives in the future to prevent a situation like Zika outreach, screening, and social marketing

Key References

- Ryals, J. (2019, August 30). 'Can you do the session tomorrow? We don't have much time.' I couldn't hold back my tears.': Photographer captures 'bittersweet' moments one day before baby passes from Microcephaly. Retrieved November 19, 2019, from https://www.lovewhatmatters.com/shedidnt-know-how-much-time-he-had-when-i-showed-up-and-saw-him-for-myself-i-was-completely-surprised-he-was-so-tiny-so-perfect/. Miller, E., Cradock-Watson, J. E., & Pollock, T. M. (1982, October 09). Consequences of confirmed maternal rubella at successive stages of
- pregnancy. Retrieved July 23, 2019, from https://www.ncbi.nlm.nih.gov/pubmed/6126663
 Shukla, S., & Maraqa, N. F. (2019, June 04). Congenital Rubella. Retrieved July 23, 2019, from https://www.ncbi.nlm.nih.gov/books/NBK507879/Gorshkov, K., Shiryaev, S. A., Fertel, S., Lin, Y., Huang, C., Pinto, A., . . . Terskikh, A. V. (2019, January 07). Zika Virus: Origins, Pathological Action
- and Treatment Strategies. Retrieved July 21, 2019, from https://www.ncbi.nlm.nih.gov/pubmed/30666246
 5. Shapiro-Mendoza CK, Rice ME, Galang RR, et al. (2017, June 8). Pregnancy Outcomes After Maternal Zika Virus Infection During Pregnancy U.S. Territories, January 1, 2016–April 25, 2017. MMWR Morb Mortal Wkly Rep 2017;66:615-621. DOI: http://dx.doi.org/10.15585/mmwr.mm6623e1
 6. Statistics and Maps | Zika virus | CDC. (2019, March 13). Retrieved July 24, 2019, from https://www.cdc.gov/zika/reporting/index.html
- Rubella in the U.S. (2017). Retrieved from https://www.cdc.gov/rubella/about/in-the-us.html
 Basarab, M., Bowman, C., Aarons, E. J., & Cropley, I. (2016, February 26). Zika virus. Retrieved July 19, 2019, from

